# VinaCapital Liquidity Bond Fund (VINACAPITAL-VLBF)

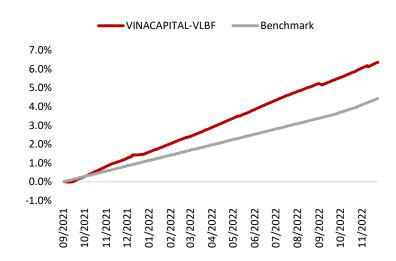
### VINACAPITAL-VLBF

# Investment approach

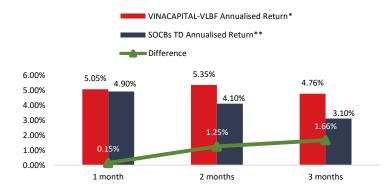
VINACAPITAL-VLBF mainly invests in short-term fixed income securities and money market instruments to generate very stable returns while maintaining daily liquidity.

VINACAPITAL-VLBF is considered a low-risk fund suitable for investors who are looking for a safe, short and medium term investment with a higher return than short-term bank deposit rates. The target return for the fund is 4.5 - 5.0% per annum.

### NAV chart since inception



## Historical performance as of 30/11/2022



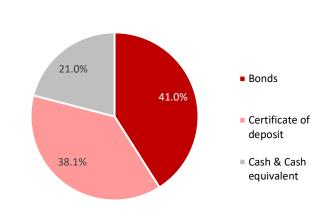
\*VINACAPITAL-VLBF annualised actual performance to 30/11/2022 over each Past Return Period.

\*\*SOCBs TD: Average 3-month term deposit rate offered by 4 state-owned commercial banks (Vietcombank, Agribank, BIDV, and VietinBank).

Note: Past performance is not indicative of future results.

Investor Relations: <u>irwm@vinacapital.com</u> Tel: +84 28 38 27 85 35

# **Investment allocation**



#### **Fund information** Inception 7/9/2021 Management fee 0.9% per annum Subscription fee 0.0% **Redemption fee** 0.0% **Minimum subscription** 0 VND **Custodian and Supervisory** BIDV Bank Auditor **PwC Vietnam** Daily, **Trading frequency** from Monday to Friday Average 3-month VND denominated deposit rate Benchmark (BM) of VietinBank, Agribank, BIDV, and Vietcombank.

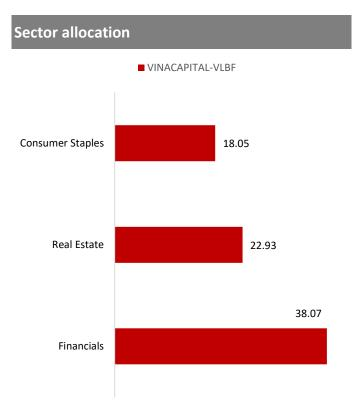
# **Fund performance**

	VINACAPITAL-VLBF	BM
Total AUM (VND billion)	78.8	
NAV/Share	10,636.4	
Nov 2022 return (%)	0.4	0.4
2021 return (%)	1.5	1.1

(NAV is net of management fee and administrative expenses)



# VinaCapital Liquidity Bond Fund (VINACAPITAL-VLBF)



Top holdings			
lssuer	Allocation (%)	Yield-to-maturity (%)	Duration (years)
КВС	16.51	9.47	0.51
HOME CREDIT	13.17	4.77	0.87
MSN	12.87	8.38	0.43
VIET CREDIT	11.97	7.22	0.45
FE CREDIT	6.50	7.14	1.50

## **Comments from Fund Manager**

Given less liquidity pressure in the banking system, Government bond yields in the secondary market therefore were flat throughout November. We saw a mild drop of 2-3 bps in 1Y-15Y term while there was a slight increase of 4 bps in longer term (20Y and 30Y), leading to a flatter shape in the yield curve. In the primary market, Government bond issuance hit the highest level since May 2021, with a surge of 73.6% MoM to VND42.8 trillion (USD1.75bn). The bid-to-coverage and winning rate improved compared to the previous month. Consequently, the winning yields rose for the 10Y (+60 bps MoM, at 4.8%) and the 15Y (+50 bps MoM, at 4.9%). Besides, the STV also revised their 2022 plan to VND215 trillion, from VND400 trillion. With this new target, the STV achieved 90.4% of its revised annual plan with VND194.3 trillion raised

In the corporate bond market, there were a total of 5 domestic corporate bond issuances via a private placement with a total value of VND1.94 trillion, a drop of 96.9% YoY. Masan Group, which is in the F&B sector, ranked first in terms of issuance value, accounting for 87.9%. The proportions of real estate and banking sectors in issuance value are just 5.2% and 4.4% respectively. The real estate sector was only VND100 billion in issuances, decreasing by 99.7% YoY

Under the liquidity pressure coming from the wide gap between deposit growth and credit growth, deposit rates continue to increase significantly in the month of November, up to 100 bps. Compared to last month, the average 12-month deposit rate went up by 94 bps, and year-to-date, deposit rates have risen by an average of 240-280 bps. As of the end of November, the average 3M deposit rate was 5.40% for SOCBs and 5.93% for private banks.

### Important information

The information contained herein has been prepared by VinaCapital Fund Management Joint Stock Company (the "Company") and is subject to updating, completion, revision, further verification and amendment without notice.

The information does not constitute or form part of any offer for sale or solicitation of any offer to buy or subscribe for any securities nor shall they or any part of them form the basis of or be relied on in connection with, or act as any inducement to enter into, any contract or commitment whatsoever. Forward-looking information is based on the estimates and opinions of the Company's at the time the statements are made, and is therefore, of no obligation to be updated or corrected to changing circumstances.

